## Application Unit Logic ABL/S 2.1, 2CDG 110 072 R0011



The Application Unit Logic is a rail mounted device for insertion in the distribution board. The device contains logical function with the possibility of individual parameter parameterisation. Furthermore, timers with on and off delays and pulse duration, staircase lighting functions and comparators are available. The device is ready for operation after connection to the bus voltage. The Application Logic Unit is parameterised via the ETS3. The connection to the bus is established using the front side bus connection terminal.

10

#### **Technical data**

Power supply	– Bus voltage – Current consumption, bus – Leakage loss, bus	21 32 V DC < 12 mA Max. 250 mW	
Connections	– EIB / KNX	via bus connection terminals	
Operating and display elements	– Programming LED – Programming button	for assignment of the physical address for assignment of the physical address	
Enclosure	– IP 20	to DIN EN 60 529	
Safety class	– II	to DIN EN 61 140	
Isolation category	Overvoltage category Pollution degree	III to DIN EN 60 664-1 2 to DIN EN 60 664-1	
EIB / KNX safety extra low voltage	SELV 24 V DC		
Temperature range	– Operation – Storage – Transport	<ul> <li>− 5°C + 45°C</li> <li>− 25°C + 55°C</li> <li>− 25°C + 70°C</li> </ul>	
Ambient conditions	– Maximum air humidity	93 %, no condensation allowed	
Design	<ul> <li>Modular installation device (MDRC)</li> <li>Dimensions</li> <li>Mounting width in space units</li> <li>Mounting depth</li> </ul>	Modular installation device, Pro <i>M</i> 90 x 36 x 64.5 mm (H x W x D) 2, 2 modules at 18 mm 64.5 mm	
Installation	– On 35 mm mounting rail	to DIN EN 60 715	
Mounting position	– as required		
Weight	– 0.1 kg		
Housing/colour	- Plastic housing, grey		
Approvals	– EIB / KNX to EN 50 090-1, -2	Certification	
CE mark	<ul> <li>in accordance with the EMC guideline and low voltage guideline</li> </ul>		

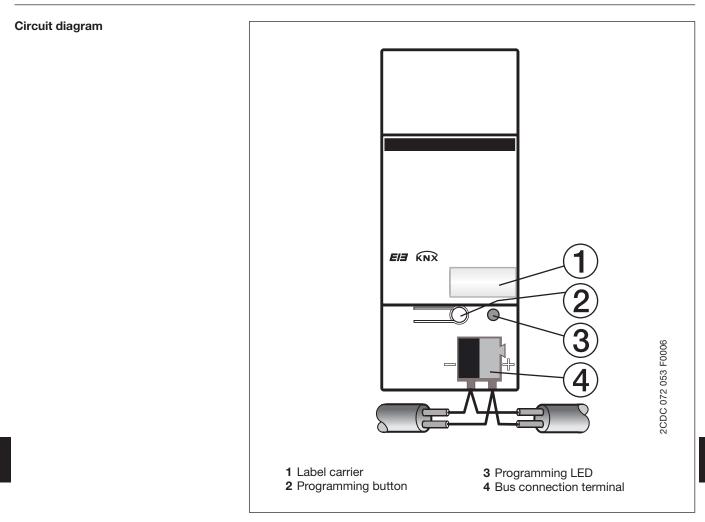
# Application Unit Logic ABL/S 2.1, 2CDG 110 072 R0011

Application program	Max. number of communication objects	Max. number of group addresses	Max. number of associations
Logic Time 254EA/2	254	254	254
Note:	ETS3 is required for programming. A ".VD3" type file must be imported. The application program is available in the ETS3 at ABB/controller/controller.		

See the product manual "Application Unit Logic ABL/S 2.1" for a detailed description of the application program. The manual is available free of charge on the Internet at <u>www.abb.de/eib</u>.

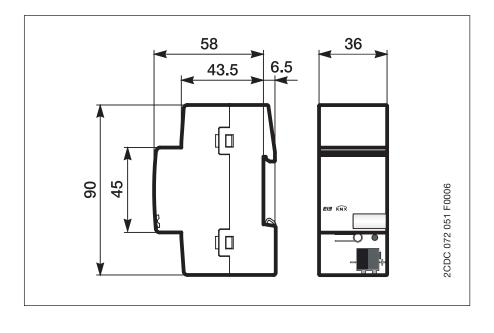
10

## Application Unit Logic ABL/S 2.1, 2CDG 110 072 R0011




**Dimension drawing** 

10



10

# Application Unit Logic ABL/S 2.1, 2CDG 110 072 R0011



ABL/S 2.1